



Small Signal Product

Bi-directional ESD Protection Diode

FEATURES

- Meet IEC61000-4-2 (ESD) ±15kV (air), ±8kV (contact)
- Designed for mounting on small surface
- Protects one Bi-directional I/O line
- Moisture sensitivity level 1
- Working Voltage: 5V, 12V, 24V
- Compliant to RoHS Directive 2011/65/EU and in accordance to WEEE 2002/96/EC
- Halogen-free according to IEC 61249-2-21



- Case: 0603 small outline plastic package
- Terminal : Gold plated, solder per
- MIL-STD-705, method 2026 guaranteed
- High temperature soldering guaranteed : 260°C/10s
- Weight: 3 ± 0.5 mg

APPLICATIONS

- Cell Phone Handsets and Accessories
- Notebooks, Desktops, and Servers
- Keypads, Side Keys, USB 2.0, LCD Displays
- Portable Instrumentation
- Touch Panel









0603

MAXIMUM RATINGS AND ELECTRICAL CHARACTERISTICS (T _A =25°C unless otherwise noted)					
PARAM	ETER	SYMBOL	VALUE	UNIT	
D D D	TESDU5V0		75		
Peak Pulse Power (tp=8/20µs waveform)	TESDU12V	P _{PP}	25	W	
(τρ-0/20μ3 wavelolili)	TESDU24V		47		
ESD per IEC 61000-4-2 (Air)	V	± 15	KV		
ESD per IEC 61000-4-2 (Contact)	V _{ESD}	± 8			
Junction and Storage Temperature Ra	T _J , T _{STG}	-55 to +150	°C		

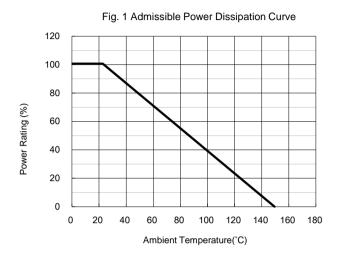
PAI	SYMBOL	MIN	MAX	UNIT		
	TESDU5V0			-	5	
Reverse Stand-Off Voltage	TESDU12V		V _{RWM}	-	12	V
	TESDU24V			=	24	
	TESDU5V0			5.1	=	
Reverse Breakdown Voltage	TESDU12V	$I_R = 1 \text{ mA}$	V _(BR)	13	=	V
	TESDU24V			25	=	
	TESDU5V0	V _R = 5 V				
Reverse Leakage Current	TESDU12V	$V_R = 12 V$	I _R	-	2	μΑ
	TESDU24V	$V_R = 24 V$				
Clamping Valtage	TEODUE VO	I _{PP} = 1 A	V _C	-	9.8	V
Clamping Voltage	TESDU5V0	$I_{PP} = 5 A$		-	15	V
Clamping Voltage	TESDU12V	I _{PP} = 1 A	V _c	-	25	V
Clamping voltage	1E3D012V	$I_{PP} = 5 A$		-	33	V
Clamping Valtage	TESDU24V	I _{PP} = 1 A	\/	-	47	V
Clamping Voltage		$I_{PP} = 5 A$	V _C	-	51	V
	TESDU5V0	.,		15		
Junction Capacitance	TESDU12V	$V_R = 0 V$ f = 1.0 MHz	C _J	12		pF
	TESDU24V	I = I.U IVITZ		1	10	

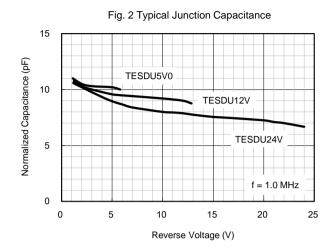


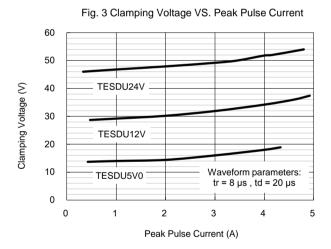
Small Signal Product

RATINGS AND CHARACTERISTICS CURVES

(T_A=25°C unless otherwise noted)







Version: H1601

Taiwan Semiconductor

Small Signal Product

ORDERING INFORMATION					
PART NO.	PACKING CODE	PACKING CODE SUFFIX	PACKAGE	PACKING	
TESDUxxx (Note1, 2)	RG	G	0603	4,000 / 7" Reel	

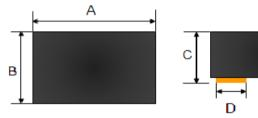
Note 1: "xxx" defines voltage from 5V (TESDU5V0) to 24V (TESDU24V)

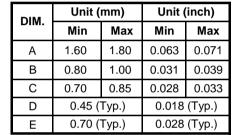
Note 2: Whole series with green compound

EXAMPLE				
EXAMPLE P/N	PART NO.	PACKING CODE	PACKING CODE SUFFIX	DESCRIPTION
TESDU5V0 RGG	TESDU5V0	RG	G	Green compound

PACKAGE OUTLINE DIMENSIONS

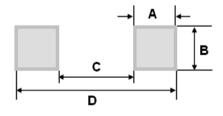
0603







SUGGEST PAD LAYOUT



DIM.	Unit (mm)	Unit (inch)	
DIIVI.	Тур.	Тур.	
Α	0.60	0.024	
В	1.00	0.039	
С	0.65	0.026	
D	1.85	0.073	

Note: The suggested land pattern dimensions have been provided for reference only, as actual pad layouts may vary depending on application.

MARKING

Part NO.	Marking
TESDU5V0	E05
TESDU12V	E12
TESDU24V	E24

Version: H1601

Taiwan Semiconductor

Small Signal Product

APPLICATIONS INFORMATION

- ♦ Designed to protect one data, I/O, or power supply line
- ♦ Designed to protect sensitive electronics from damage or latch-up due to ESD
- ♦ Designed to replace multilayer varistors (MLVs) in portable applications
- ♦ Features large cross-sectional area junctions for conducting high transient currents
- Offers superior electrical characteristics such as lower clamping voltage and no device degradation when compared to MLVs
- The combination of small size and high ESD surge capability makes them ideal for use in portable applications

CIRCUIT BOARD LAYOUT RECOMMENDATIONS

Good circuit board layout is critical for the suppression of ESD induced transients

- Place the ESD Protection Diode near the input terminals or connectors to restrict transient coupling
- ♦ Minimize the path length between the ESD Protection Diode and the protected line
- Minimize all conductive loops including power and ground loops
- ♦ The ESD transient return path to ground should be kept as short as possible
- ♦ Never run critical signals near board edges
- ♦ Use ground planes whenever possible

Version: H1601



Taiwan Semiconductor

Small Signal Product

Notice

Specifications of the products displayed herein are subject to change without notice. TSC or anyone on its behalf, assumes no responsibility or liability for any errors or inaccuracies.

Information contained herein is intended to provide a product description only. No license, express or implied, to any intellectual property rights is granted by this document. Except as provided in TSC's terms and conditions of sale for such products, TSC assumes no liability whatsoever, and disclaims any express or implied warranty, relating to sale and/or use of TSC products including liability or warranties relating to fitness for a particular purpose, merchantability, or infringement of any patent, copyright, or other intellectual property right.

The products shown herein are not designed for use in medical, life-saving, or life-sustaining applications. Customers using or selling these products for use in such applications do so at their own risk and agree to fully indemnify TSC for any damages resulting from such improper use or sale.

Version: H1601